DWG. NO. ELN 2020 | SHEET NO. 905

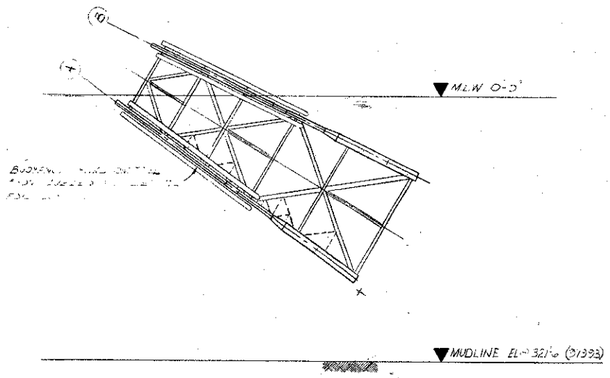

36° ~ ZERO FLOODING ~ BUOYANT

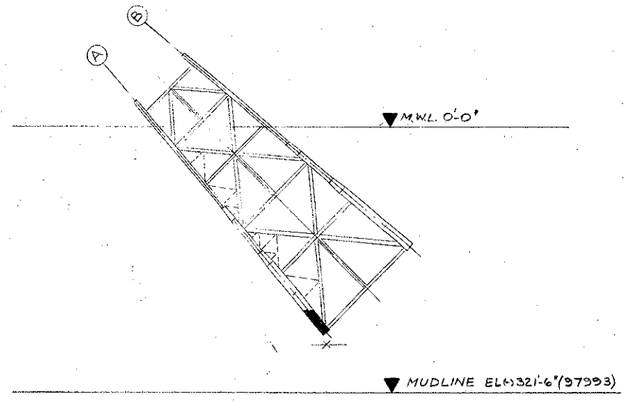

45° ~ A1 & A4 LEGS FLOODING

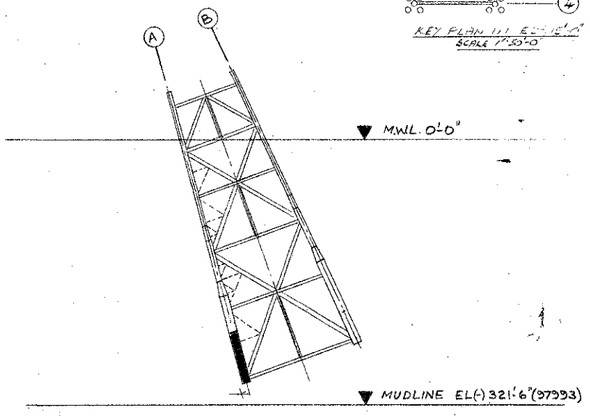

70° ~ A1 & A4 LEGS FLOODED TO BULKHEAD

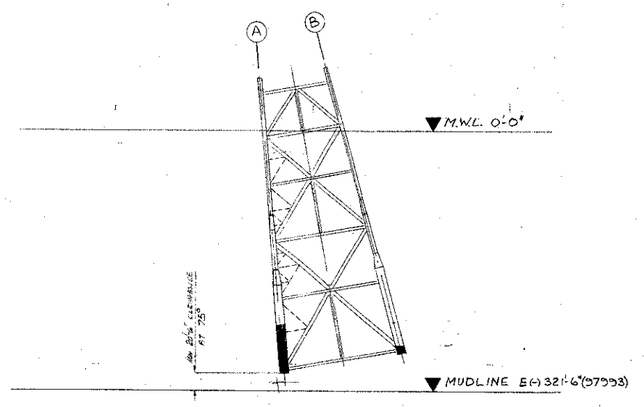

80° ~ B1 & B4 LEGS FLOODING

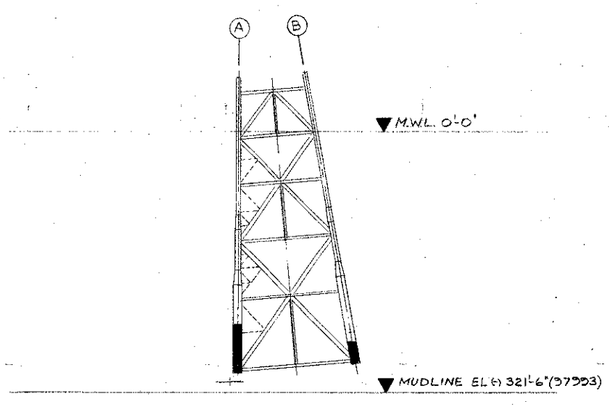

85° ~ B1 & B4 LEGS FLOODING

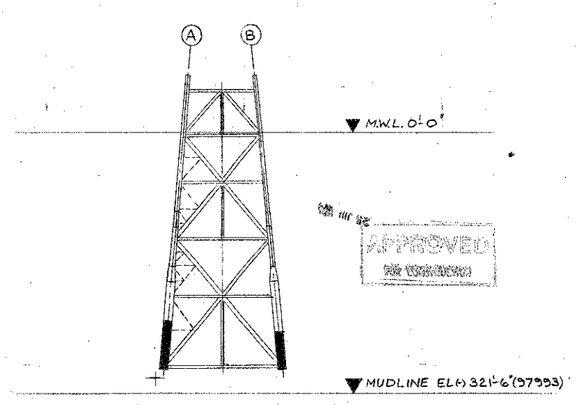

90° ~ B1 & B4 LEGS FLOODED TO BULKHEAD

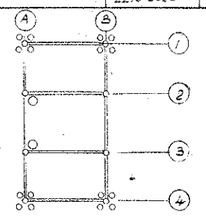

KEY PLAN 111 ELEV 15'-0"
SCALE 1" 50'-0"

APPROVED

elf norge a.s
dwg no: FF. 933.370.005
rev. : 0 date: 10.10.74
item:

FAB. STDS. REQ'D. THIS SHT.	DESIGN	STRUCT	PIPING	ELEC	MK.	BY	DATE	REVISIONS	DATE	APP.	DESIGN	STRUCT.	PIPING	ELEC	MK.	BY	DATE	REVISIONS	DATE	APP.	DESIGN	STRUCT.	PIPING	ELEC	MK.	BY	DATE	REVISIONS	DATE	APP.
																					[illegible]	[illegible]			1	CAP	22-8-75	REDRAWN	[illegible]	[illegible]

APPROVED:
M. McDERMOTT — HUDSON
DATE:
ENGINEERS APPROVAL

	BY	DATE
PROJECT ENGINEER		
STRUCTURAL		
PIPING		
MECHANICAL		
ELECTRICAL		
INSTRUMENT		
FAB. STDS.		
PROP. PROJ.		

ELF-NORGE A/S
NORWAY

24 WELL SELF CONTAINED
DRILLING PLATFORM No 1
NORTH SEA FRIGG FIELD WD 98 M

McDERMOTT – HUDSON
LONDON — ENGLAND

DRAWN BY	SCALE	DATE	DWG. NO.
CA PHELPS	1:600	22-AUG-73	ELN 2020
DESIGNED BY J. MOSELEY			SHEET NO. 905

INSTALLATION SEQUENCE